



TRUST WAIKATO HAMILTON CITY NETBALL CENTRE





Table of Contents

President's Report	Page 3
Board Chairperson's Report	Page 4
Centre Manager's Report	Page 5
Events Co-ordinator's Report	Page 6-9
Development Co-ordinator's Report	Page 10-13
Financial Report	Page 14-17
Trust Waikato Hamilton City Netball Centre Office Holders	Page 18
Life Members and Service Award Holders	Page 18
Sponsors & Funders	Page 19



President's Report

It is with pleasure that I thank the Board for the manner in which they conducted and managed the transition of the various office staff changes, including Centre Manager – Phil Lyons early in 2018. We welcome our new Centre Manager, Clare Frankhouser, who employed the new office staff. Special thanks to Gaylene Eyre for stepping into the Centre Manager role on a temporary basis until Clare was comfortably settled in her role.

The office continued with the netball programmes and calendar that had been set up in place for the season. It was very pleasing to see the new staff being available on Saturdays and mid-week at the various programmes. This helped with the communication between volunteers and the office team and did take the load off the volunteers.

The Centre continues to implement all NNZ Strategic Leadership Focus – Grow – Win – Connect – Sustain. Well done to our teams across all competitions who played in the spirit of the game and congratulations to those who were championship winners.

Congratulations also to all our representative teams, who attended their various national tournaments. Although no tournament winners, some players and umpires were named in their tournament.

Thank you to our volunteer support base, who regularly help run our Saturday and mid-week competitions. It was great to see team/player numbers sustained again this year.

The Premier games were all played indoor on Thursday nights at The Peak Recreation Centre. Thank you to the bench officials and umpires for officiating these indoor games, and thank you to all coaches, bench officials and umpires for their contribution to our Netball Centre as a whole.

ANZ Future Ferns – Years 1 to 6 has now been rolled out in the new Netball New Zealand (NNZ) format. We have had great numbers attending and hope this continues in the future years.

I attended the Waikato Bay of Plenty Zone forums held in Tauranga and Rotorua, and the NNZ Conference held in Wellington this year. Our Centre is well aligned with NNZ policies and continue to promote the wonderful sport for young women.

I look forward to everyone's continued support and focus for the 2019 season.

Val Temm | President



Board Chairperson's Report

Congratulations to everyone involved in the Trust Waikato Hamilton City Netball Centre for another successful year.

This year we had the pleasure of appointing Clare Frankhouser as our new Centre Manager. Since starting, Clare has built a new team around her who have had a good look at how things are done and introduced changes to keep the Centre and the game moving forward. While change can be challenging, it is constant, and we thank Clare and her team for their dedication and willingness to seek feedback to make improvements for the Centre.

Jack Harpur, our Sponsorship Co-ordinator retired this year from his position. We would like to thank Jack for his hard work over the past 20 years and for the amount of funds he has managed to raise for the Centre. The Centre and the Board are very appreciative for the extra hours that Jack has put in over the years. He has worked tirelessly to nurture and build long-term relationships with our sponsors for the benefit of netball and the Centre.

We continue to work towards an upgrade of the netball courts and facilities. Trust Waikato has approved funds of up to \$1,300,000 towards an upgrade to the courts and courts surfacing. This is a huge contribution and we are thankful that Trust Waikato can see the benefits of supporting grassroots netball and the netball community. We are currently working with the Hamilton City Council to co-ordinate the development of the courts, as well as the amenities and pavilion. We are firming up requirements and timeframes with a target to have a majority of the work completed by the opening of the 2020 netball season.

Thank you to everyone who contributes to our Centre, including our funders, sponsors, participants, volunteers in various capacities and Clare and her team.

We look forward to progressing the Centre and the game over the next 12 months.

David Bluett | Board Chairperson



Centre Manager's Report

Thank you to the Board, the Centre and the wider community for welcoming me in April 2018. I am excited to be part of a Centre and a community which is so passionate about a sport and can see the benefits that being involved in sports brings for all.

The timing of myself and my team (Tiffany, Jamie and Alva), coming on board at the start of the season gave us a fantastic opportunity for learning. All the planning for the 2018 season had been done by previous staff and our volunteers. This meant we were able to observe, ask questions and see how all parts came together, while knowing that netball would continue to happen to a high standard.

Throughout the year, myself and my team have had the chance to visit other Centres, speak to other sports and sports bodies, and attend Zone and Netball New Zealand presentations. These connections combined with speaking to our community has allowed us to look at best practice for our Centre going forward in a rapidly changing sports environment.

I would like to thank every person who has taken the time to share their often vast knowledge of netball and who have talked, phoned or emailed myself and the team with both positive and constructive feedback. We learnt a lot from this feedback, many times about things we were unaware of. By becoming aware of issues we can then start discussions and find solutions or provide education and information. As we move forward and the landscape of netball changes, this feedback will continue to be vital to us.

I really enjoyed being at the Centre on Saturdays and on other days and I know my team has too. It was and will continue to be a chance to meet and talk to all the volunteers, umpires, bench officials and people from different teams and Clubs. This was the start of forming relationships which are so important to ensure that myself, and my team, make decisions going forward based on what is best for the whole of our community. As a staff team we are committed to having a presence when netball is happening at our Centre.

The Premier Indoor final was a highlight for me. A true pinnacle event for our Centre and one we can be proud of, with top level teams, umpires and officials showcasing our sport. During the season, I had to change my selected watching spot as the games became more physical and my nerves did not hold out from being so close to these physically committed athletes!

Our grassroots netball was celebrated in a really fun event which was the Future Ferns Festival. This showed that the new generation is strong in numbers and love for the game. We need to continue to provide opportunities to progress so that everyone is able to reach their own potential. To the other end of the pathway the Centre provides; I was able to watch our U19 Representatives play in Tauranga at the Netball New Zealand U19 Champs.

I would like to take this opportunity to say Thank You to the Hamilton City Netball Centre Board. These are a group of people committed to this Centre with a wealth of knowledge, from a very broad background within and outside of sport. Not many Centres can boast about the depth and dedication of their Board and I can proudly say that we can. All Board members have supported myself and my team this year to a high degree. They have allowed us the freedom to explore new thinking, but at the same time questioned us thoroughly to ensure that we are always keeping the best interests of the Centre at heart and we have researched all options. The 2019 season is going to provide opportunities to enhance the experience of our current community and to share our sport with a wider group of people.

Clare Frankhouser | Centre Manager



Event Co-ordinator's Report

Major Competition Summary

The 2018 season saw a changing of the guards in overall Events management team of the Hamilton City Netball Centre. While there was a large learning curve to overcome, the team ensured netball was still played and made every effort to ensure all issues were addressed in a timely manner. The dedication, experience, and work ethic of our volunteers made a huge impact this season and was why we were able to manage draws, solve problems, and run weekly competitions. We are extremely grateful for all our volunteers and the time they dedicate to netball. We would like to extend a special thanks to Val Temm, Jenny Gerrand, Margaret Webby, Lillian Martin, Edna Brown, and Belinda Clark who sacrificed a great deal of their own personal time to ensure competitions ran smoothly. Additionally, we would like to thank Barry Clarkin for his many years of service in our parking lots throughout the week. Barry decided to retire from his parking duties at the end of the 2018 season. He will be missed by the many young players who he helped safely cross our busy parking lot.

Despite management changes, the Hamilton Netball Centre is still running one of the strongest netball competitions in the Waikato Zone. Games were exciting throughout all of grades of competition. In many cases, especially during the Championship Round, game results could not be predicted. We saw many nail biters towards the end of the season and during the final day of competition. Strong competitions allow our players, coaches, and umpires improve their overall skill and netball game awareness.

Our Premier Indoor Competition held strong at eight teams and had its share of challenges dealing with players coming in and out from Beko and Magic squads. Coaches, umpires, and bench officials handled the adversity well and games were still played with the highest integrity. The Championship game saw the Waikato University Premier team and the Verdettes Marist Old Girls squaring off with Waikato University Premier walking away with their 8th consecutive Championship. We would like to extend a warm thankyou to all umpires and bench officials who helped umpire and manage our Indoor Premier Games. We would not be able to hold such a high level competition without them.

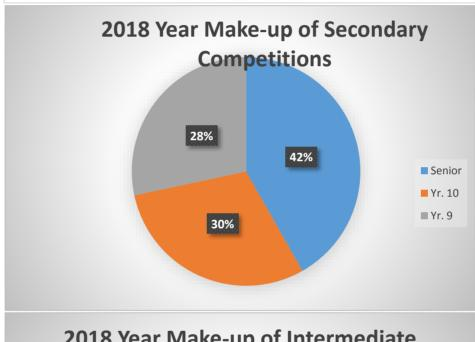
Finally, we ended our 2018 Netball season on a high with our Summer Social Netball league. This league brought some new faces and teams into our Centre and we hope to see them in our future competitions. Additionally, we were able to introduce a new game day format when we were hit with horrible weather and no time to make-up games. To ensure all games were played, we had one day of (2) 20 minute games. Participants enjoyed this format and it will be a format that we hope to introduce in future social leagues.

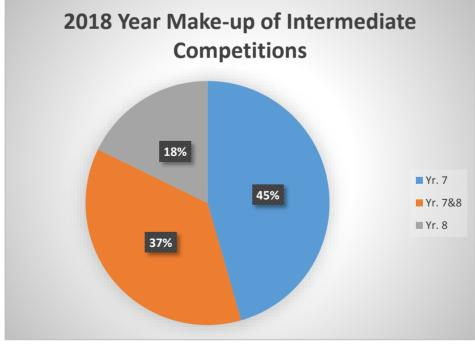
As we look to the 2019 season, we are working to address items such as an easy to use and read website, a competition system that quickly generates draws, and better game day resources and education. We believe these items along with our wonderful volunteers will enhance the overall customer experience.

The Numbers

The below tables and charts will provide an overview of the total number of teams in our competition and their make-up.







Results

2018 Competitions Result Summary below.

Monday Secondary Competition

		ţ
Winner	HGHS Premier	Waikato Dio Senior Developmen
Score	38	98
Team 2	HGHS Premier	Waikato Dio Senior Development
Score	35	53
Team 1	St Peter's Premier	Taupo nui a Tia College Prems
Grade	Premier Grade A Final	Premier Grade B Final

Thursday Indoor Premier League

	Team 1	Score	Team 2	Score	Winner
ship	Verdettes Marist Old Girls	46	Uni Premier	61	Uni Premier

Thurday Open Grade Outdoor League	Outdoor League				
Grade	Team 1	Score	Team 2	Score	Winner
Asset Recruitment A Grade	Te Hono Black	39	FTNC Yellow	28	Te Hono Black
Asset Recruitment B Grade Pool 1	Ohaupo Sports Black	56	Te Hono Rangatahi	27	Te Hono Rangatahi
Asset Recruitment B Grade Pool 2	Marist Misfits	24	FTNC Silver	23	Marist Misfits
Asset Recruitment B Grade Pool 3	Ngaruawahia Rugby Sports Club				Ngaruawahia Rugby Sports Club
Championship	NETBALL	34	APL#1	31	NETBALL

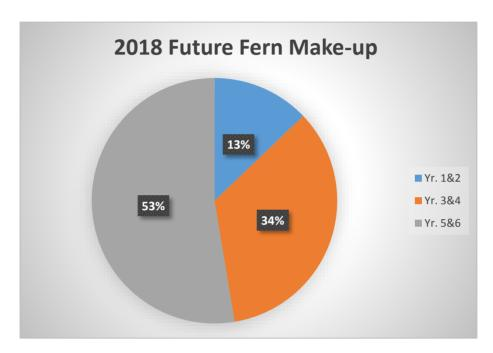
Saturday Open Grade Outdoor League

and oben care care care	curaco consuc				
Grade	Team 1	Score	Team 2	Score	Winner
Saturday Open Grade Premier	AlliedHOB Presidents	0	HGHS Premier- Default	0	AlliedHOB Presidents (Win by Default)
	Hamilton Radiology Melville				
Saturday Open Grade Premier	Premier	31	CHS Premier	24	Hamilton Radiology Melville Premier
Saturday Open Grade Prem Reserve	zıenBer	34	Allied HOB One	25	Jaguarz
Saturday Open Grade Prem Reserve	We Ride 2gether	27	Kohatu	18	We Ride 2gether
Saturday Open Grade 1st Grade	FTNC Lime	17	NWRS Goal Diggers	23	NWRS Goal Diggers
	New World Rototuna Suburbs				
Saturday Open Grade 2nd Grade	Nikeyz	38	Whenua	22	New World Rototuna Suburbs Nikeyz
Saturday Open Grade 3rd Grade	Ruffnex Level	21	07 Rhino NZ	28	07 Rhino NZ
Saturday Open Grade 3rd Grade	Kohatu Black	24	Northern United Mustangs	15	Kohatu Black

Future Fern Summary

The 2018 Future Fern season went well with the planning and other significant items such as coaching workshops having been done by previous staff members. Participants and coaches had fun and participants became better netball players as the season progressed. Additionally, we had a total six Junior Coaches that showed great improvement in their communication skills and confidence as we went through the season. Finally, we ended the Future Fern season on a high with a total of 47 teams in our Future Fern Festival.

We had a total of 171 teams in our Future Fern programme. The chart below outlines the make-up of our programme.



As we move into the 2019 season, our focus will be the customer experience and skill development. To achieve these items, we will enhance our website, provide clear customer communication and education, and ensure workshops are organised and led by qualified staff. Additionally, we will use Junior Coaches to facilitate skill sessions prior to games at the Year 1&2 level. Finally, we will provide off season skill development opportunities through 8-10 week skill development courses led by our Junior Coaches.

Tiffany Ulatowski | Events Co-ordinator



Development Co-ordinator's Report

Representative Programme Overview

In 2018 Hamilton City Netball Centre was represented by 119 Netball Players in 2018. The 119 players were made up of 43 Junior (Year 7 & 8) and 65 Senior (Y9, U15, U17 & U19) Athletes, making up a total of 10 representative teams.

Throughout the season there was lots of fun and development across the representative program. Coaches' found there was some great player development on and off the court. Players increased their knowledge of the game in both skill and tactical aspects and many of our players being named in the Waikato Bay of Plenty performance teams.

Hamilton City Netball Centre would like to say well done and thank you to all our Volunteers, Managers, Players and Parents for making our 2018 season successful.

Hamilton City Netball Centre Junior Teams for 2018

7A attended 4 tournaments over season. Out of the 4 tournaments the come out winning Gold at Morrinsville Tournament and came runners up in the Thames Tournament.

7B developed well over the season learning new skill and tactics. They played in 5 tournaments, playing a total of 22 games and winning 10 of those games.

8A competed in 5 tournaments, they had a successful season coming 1st in the Thames and Morrisville tournaments, 2nd place at the harbour side tournament and played in the semi-finals in the Waihi tournament. This was all possible by having a positive team culture, well done to you all.

As the season progressed so did our 8B team, they gelled together well. They placed 2nd in the Thames Tournament and made it to the semi-finals in the Morrinsville tournament.

Year 7A		Year 7B	
Coaches:	Trudie Curtis	Coach:	Melanie Greenbank
	Lee Knap		
Manager:	Teresa Hansen	Managers:	Vicki & Kirstin
Players:	Keana Woodfield	Players	Miller Chou-Lee
	Georgia Wenham		Kelly Wilson
	Riana Brewer		Eva Pereira
	Paige Tuck		Kate davies
	Carissa Jenner		ChloeHallam
	Amber Singh		Kurupounamu Peeke
	Natalya Walker		Taimania Haenga-Tewheoro
	Aydasin Abbot		Atanga Tuhakaraina
	Annelies Banks		Tatiana Mataora
	Shyrah Tuliau		Tesrne Blank

Non Travelling Reserves:

Olive Karaitiana

Year 8A Year 8B

Coach: Carlee Logan Coach: Shani Paterson

Manager: Greg Smith Managers: Greg Smith
Players: Ava Karalus Players Rieley Chou-Lee

Gabriella Paterson Xaidyn Klyszejko-Head

Jessica Laws Mya Taylor
Maeva Atatoa Carr Emily Pickering

Ella Smith Sophia Lee Scaramuzza

Caitlyn Ward

Makayla Green

Kobe Reed

Avan-Lee Petero

Mia Smith

Carys Foot
Isabella Wilson
Hone Tai-Komene
Brooke Rouse
Grace Wereta

Non Travelling Reserves: Hinekoia Herara O'Leary

Hamilton City Netball Centre Senior Teams for 2018

U15 Year 9 played in five tournaments before heading to nationals. They claimed 5th place at the U15 North Island National Champs in the C Grade, with Kaiya Kepa being named in the tournament team.

U15A attended a total of three tournaments on the lead up to U15 North Island Championships. They were undefeated at the NWOB Zone tournament and placed 15th in the Championships.

U15B played in five tournaments in the 10 week season. They set a team goal at the beginning of the season to be the "winners of their grade at the U15 champs" and they achieved that together. Well done to all those involved in this team.

17A progressed well toward nationals, attending three tournaments winning two of those undefeated. They won 6/8 at games nationals taking 10^{th} place.

Congratulations to the following players from this team

- Anahia Noble who was named in the Netball New Zealand U17 Championships.
- Georgie Edgecombe who was named player of the WBOP Zone tournament and named in the New Zealand Secondary Schools Team.
- Manaia Rapana-Feather who was named and recognised Netball New Zealand U17 Tournament.

17B played in 13 games across three tournaments in the build up to Netball New Zealand U17 Championships. They placed 34th in the Championship, a huge thank you to all those involved in this team.

The U19 team played in two tournaments in the build up to the Championships. The team's hard work showed in their performance at nationals, especially in the last game where everything come together perfectly taking 5th place at nationals. They have made us very proud.

U15 Year 9 Team

Coach: Corrina Walters

Manager: Jenny Jago

Players: Laura Littlejohn

Chakana Briggs Nikaia Paama Kaiya Kepa Keisha Noble

Marlie van den Berg Ngapera Issacs

Maddison Fowler Grace Wilson Chloe Challis

Non Travelling Reserves:

Abbey Lennox

U17A Team

Coach: Rhiana Wheadon

Sian Foot (Assistant)

Manager: Dana Heta

Players: Kataraina Ormsby

Georgie Edgecombe Charlotte Pyke Anahia Noble

Manaia Rapana-Feather

Leila Green Mya Meadows Teagan Broomfield Waiata Jennings Chloe Davis

U17B Team

Coach: Jess Fabling

Jan McLaren

Managers: Dot Carr

Players Lily Carr Paterson

Abby Payne
Kaycee Smith
Tayla Bentley
Chelsea Whittaker
Keira Mauriohooho
Courtney Deacon
Lucy Morris
Holly Gascoigne

Phillipa Hokianga

U15A Team

Coach: Katherine Holmes

Manager: Joanne Tennant
Players: Awatea Gudgeon
Maddison Coffey

Zxyryll Cullen (Albino) Ivari Christie Atlanta Bruce Lucy Rennie Kataraina Holmes

Maxi King

Matire Ormsby-van Selm Arita Mauriohooho

Lucy Sidwell

U15B Team

Coach: Raewyn Keene

Managers: Wendy Portegys Players Alicia Craig

Alicia Craig Mandi Portegys Lucy Gordon Melissa Bowlett

Melissa Bowlett Emma Wilke Erin Tickelpenny Teeshan Kottaiya Phillipa Puata Tess Miller

Anica van den Berg

Non Travelling Reserves:

Lucy Scaramuzza Emma Ruske

U19 Team

Coach: Shannon Taylor

Manager: Krissy Witehira

Players: Hannah Riddle-Pelchen

Anna Biladi Grace Herdman

Mia Cunningham-South

Alison Priestley Alysha Priestley Pourewa Ruri-Clarke Summer Parekura Jaydi Taylor-Chaffey Lyanne Eukaliti

Umpires

Hamilton City Netball Umpires were constantly being developed through tutoring and workshops in 2018. Our current umpires offer supportive mentoring and coaching to each other and this shows in their achievements.

We had a total of 56 participants enrol in our Introduction to Umpiring Course and 12 umpires who attended Championship tournaments throughout New Zealand in 2018. In 2018 we had a number of achievements with many of our Hamilton City Netball Umpires develop along the Netball New Zealand Pathway.

Congratulations and well done to you all, the centre would to acknowledge and thank all our umpires for their hard work and dedication to the sport of Netball. We would like to recognise the following achievements.

Zone Theory
Jessica Macintyre Tate
Sophie Macintyre Tate
Stacey King

Taasha Connon Tiaki Ormsby-van Selm Zone Award
Harriet Butcher
Maddison Coffey
Beryl Ehu
Rangi Ehu
Stacey King

William Kopa

NZ Theory
Beryl Ehu
Jessica Clark
Stacey King
William Kopa
Fiona Miller
Kira Morrison
Turanita Tipene

NZC AwardTe Kaweroa Barton
Kelz Taingahue endorsed
Turanita Tipene endorsed

NZB Award

Ceri Hills endorsed Ruth Robinson

Performance Umpires:

- Level 1 Maddison Coffey, Stacey King, William Kopa
- Level 1 Andrea Hall, Shelly Harrison, Ruth Robinson
- Level 3 Ashlee Numa, Darne Rawiri, Wids Wilson, Coach Colleen Law

NNZ Tournaments

- Under 19 Ashlee Numa and Wids Wilson (appointed to reserve the final)
- Under 17s Andrea Hall, Shelly Harrison, Ruth Robinson, Turanita Tipene
- Secondary Schools Finals Ashlee Numa and Wids Wilson (appointed to the final)

Upper North Islands Secondary Schools

- A Grade Wids Wilson (appointed to final), Ruth Robinson (appointed to reserve)
- B Grade Stacey King (appointed to final) Kira Morrison (appointed to reserve).

Jamie Ogilvy | Development Co-ordinator



Financial Report

TRUST WAIKATO HAMILTON CITY NETBALL CENTRE INC

INCOME STATEMENT FOR THE YEAR ENDED 30 SEPTEMBER 2018

Affiliation Fees 224,495 229,718 Tournaments 11,274 14,542 TWHCNC Rep Player Contributions 47,372 36,760 HP/Elite Player Development 8,379 6,914 Sponsorship 52,336 56,019 Grants & Donations 106,496 98,610 Interest 10,651 10,711 7,539 Contracts 7,363 17,720 Holiday Programme 1,516 2,016 Sundry Income 2,176 1,788	INCOME	2018	2017
TWHCNC Rep Player Contributions 47,372 38,760 HP/Elite Player Development 8,379 6,914 Sponsorship 52,336 56,019 Grants & Donations 108,496 98,810 Interest 10,651 11,014 Lights Hireage 7,111 7,539 Contracts 7,363 17,720 Holiday Programme 1,516 2,016 Sundry Income 2,176 1,788 EXPENDITURE ADMINISTRATION Zone Affiliation Fees 80,976 72,861 NZ Council & Delegates Expenses 1,269 1,464 Wages & ACC Levies 217,813 195,348 Printing Stationery & Postage 9,924 6,523 Computer Expenses 12,997 15,061 Telephone & Tolls 2,870 3,538 Audit & Honoraria 1,450 1,800 Feasability Study 19,360 - Advertising 1,099 420 General Expenses 3,658 4,847 <td< td=""><td>Affiliation Fees</td><td>224,495</td><td>229,718</td></td<>	Affiliation Fees	224,495	229,718
HP/Elite Player Development 8,379 6,914	Tournaments	11,274	14,542
Sponsorship 52,336 56,019	TWHCNC Rep Player Contributions	47,372	36,760
Grants & Donations 106,496 96,810 Interest 10,851 11,014 Lights Hireage 7,111 7,539 Contracts 7,363 17,720 Holiday Programme 1,516 2,016 Sundry Income 2,176 1,788 EXPENDITURE ADMINISTRATION Zone Affiliation Fees 80,976 72,861 NZ Council & Delegates Expenses 1,269 1,464 Wages & ACC Levies 217,813 195,348 Printing Stationery & Postage 9,024 6,523 Computer Expenses 12,997 15,061 Telephone & Tolls 2,870 3,536 Audit & Honoraria 1,450 1,600 Feasability Study 19,360 - Advertising 1,099 420 General Expenses 14,241 4,713 Volunteer Expenses 3,658 4,847 PARTICIPANTS EXPENDITURE 8,792 15,662 Umpires Expenses/Development 2,101 2,341	HP/Elite Player Development	8,379	6,914
Interest	Sponsorship	52,336	56,019
Lights Hireage 7,111 7,539 Contracts 7,383 17,720 Holiday Programme 1,516 2,016 Sundry Income 2,176 1,788 EXPENDITURE ADMINISTRATION Support of the programme of the progr	Grants & Donations	106,496	96,610
Contracts	Interest	10,651	11,014
Holiday Programme Sundry Income 1,516 2,016 2,176 1,788 2,176 1,788 3 479,169 \$ 480,641 2	Lights Hireage	7,111	7,539
Sundry Income 2,176	Contracts	7,363	17,720
\$ 479,169 \$ 480,641	Holiday Programme	1,516	2,016
NZ Council & Delegates Expenses 1,269 1,464	Sundry Income	2,176	1,788
ADMINISTRATION Zone Affiliation Fees 80,976 72,861 NZ Council & Delegates Expenses 1,269 1,464 Wages & ACC Levies 217,813 195,348 Printing Stationery & Postage 9,924 6,523 Computer Expenses 12,997 15,061 Telephone & Tolls 2,870 3,536 Audit & Honoraria 1,450 1,600 Feasability Study 19,360 -		\$ 479,169	\$ 480,641
Zone Affiliation Fees 80,976 72,861 NZ Council & Delegates Expenses 1,269 1,464 Wages & ACC Levies 217,813 195,348 Printing Stationery & Postage 9,924 6,523 Computer Expenses 12,997 15,061 Telephone & Tolls 2,870 3,536 Audit & Honoraria 1,450 1,600 Feasability Study 19,380 - Advertising 1,099 420 General Expenses 14,241 4,713 Volunteer Expenses 3,658 4,847 PARTICIPANTS EXPENDITURE 8,792 15,662 Umpires Expenses/Development 2,101 2,341 Coaches Expenses/Development 1,130 (188) Representative Costs 48,244 47,997 Representative Uniforms & Equipment 7,161 4,501 Prizegivings & Trophies 2,670 10,103	EXPENDITURE		
NZ Council & Delegates Expenses 1,269 1,464 Wages & ACC Levies 217,813 195,348 Printing Stationery & Postage 9,924 6,523 Computer Expenses 12,997 15,081 Telephone & Tolls 2,870 3,538 Audit & Honoraria 1,450 1,600 Feasability Study 19,380 - Advertising 1,099 420 General Expenses 14,241 4,713 Volunteer Expenses 3,658 4,847 PARTICIPANTS EXPENDITURE 8,792 15,662 Umpires Expenses/Development 2,101 2,341 Coaches Expenses/Development 1,130 (188) Representative Costs 48,244 47,997 Representative Uniforms & Equipment 7,161 4,501 Prizegivings & Trophies 2,670 10,103	ADMINISTRATION		
Wages & ACC Levies 217,813 195,348 Printing Stationery & Postage 9,924 6,523 Computer Expenses 12,997 15,081 Telephone & Tolls 2,870 3,538 Audit & Honoraria 1,450 1,600 Feasability Study 19,380 - Advertising 1,099 420 General Expenses 14,241 4,713 Volunteer Expenses 3,658 4,847 PARTICIPANTS EXPENDITURE 8,792 15,662 Umpires Expenses/Development 2,101 2,341 Coaches Expenses/Development 1,130 (188) Representative Costs 48,244 47,997 Representative Uniforms & Equipment 7,161 4,501 Prizegivings & Trophies 2,670 10,103	Zone Affiliation Fees	80,976	72,861
Printing Stationery & Postage 9,924 6,523 Computer Expenses 12,997 15,061 Telephone & Tolls 2,870 3,538 Audit & Honoraria 1,450 1,600 Feasability Study 19,360 - Advertising 1,099 420 General Expenses 14,241 4,713 Volunteer Expenses 3,658 4,847 PARTICIPANTS EXPENDITURE Health & Safety/First Aid 8,792 15,662 Umpires Expenses/Development 2,101 2,341 Coaches Expenses/Development 1,130 (188) Representative Costs 48,244 47,997 Representative Uniforms & Equipment 7,161 4,501 Prizegivings & Trophies 2,670 10,103	NZ Council & Delegates Expenses	1,269	1,464
Computer Expenses 12,997 15,061 Telephone & Tolls 2,870 3,538 Audit & Honoraria 1,450 1,800 Feasability Study 19,380 - Advertising 1,099 420 General Expenses 14,241 4,713 Volunteer Expenses 3,658 4,847 PARTICIPANTS EXPENDITURE Health & Safety/First Aid 8,792 15,662 Umpires Expenses/Development 2,101 2,341 Coaches Expenses/Development 1,130 (188) Representative Costs 48,244 47,997 Representative Uniforms & Equipment 7,161 4,501 Prizegivings & Trophies 2,670 10,103	•		
Telephone & Tolls 2,870 3,536 Audit & Honoraria 1,450 1,600 Feasability Study 19,360 - Advertising 1,099 420 General Expenses 14,241 4,713 Volunteer Expenses 3,658 4,847 PARTICIPANTS EXPENDITURE Health & Safety/First Aid 8,792 15,662 Umpires Expenses/Development 2,101 2,341 Coaches Expenses/Development 1,130 (188) Representative Costs 48,244 47,997 Representative Uniforms & Equipment 7,161 4,501 Prizegivings & Trophies 2,670 10,103	Printing Stationery & Postage	9,924	6,523
Audit & Honoraria 1,450 1,600 Feasability Study 19,360 - Advertising 1,099 420 General Expenses 14,241 4,713 Volunteer Expenses 3,658 4,847 ** 385,657 \$ 306,373 ** PARTICIPANTS EXPENDITURE** Health & Safety/First Aid 8,792 15,662 Umpires Expenses/Development 2,101 2,341 Coaches Expenses/Development 1,130 (188) Representative Costs 48,244 47,997 Representative Uniforms & Equipment 7,161 4,501 Prizegivings & Trophies 2,670 10,103	Computer Expenses	12,997	15,061
Peasability Study	Telephone & Tolls	2,870	3,536
Advertising	Audit & Honoraria	1,450	1,600
General Expenses 14,241 4,713 Volunteer Expenses 3,658 4,847 PARTICIPANTS EXPENDITURE \$ 365,657 \$ 306,373 Health & Safety/First Aid 8,792 15,662 Umpires Expenses/Development 2,101 2,341 Coaches Expenses/Development 1,130 (188) Representative Costs 48,244 47,997 Representative Uniforms & Equipment 7,161 4,501 Prizegivings & Trophies 2,670 10,103	Feasability Study	19,360	-
Volunteer Expenses 3,658 4,847 ** 365,657 ** 306,373 **PARTICIPANTS EXPENDITURE* ** 8,792 15,662 ** Umpires Expenses/Development 2,101 2,341 ** Coaches Expenses/Development 1,130 (188) ** Representative Costs 48,244 47,997 ** Representative Uniforms & Equipment 7,161 4,501 ** Prizegivings & Trophies 2,670 10,103	Advertising	1,099	420
\$ 385,657 \$ 308,373 PARTICIPANTS EXPENDITURE Health & Safety/First Aid 8,792 15,662 Umpires Expenses/Development 2,101 2,341 Coaches Expenses/Development 1,130 (188) Representative Costs 48,244 47,997 Representative Uniforms & Equipment 7,161 4,501 Prizegivings & Trophies 2,670 10,103	•	14,241	4,713
PARTICIPANTS EXPENDITURE Health & Safety/First Aid 8,792 15,662 Umpires Expenses/Development 2,101 2,341 Coaches Expenses/Development 1,130 (188) Representative Costs 48,244 47,997 Representative Uniforms & Equipment 7,161 4,501 Prizegivings & Trophies 2,670 10,103	Volunteer Expenses	3,658	4,847
Health & Safety/First Aid 8,792 15,662 Umpires Expenses/Development 2,101 2,341 Coaches Expenses/Development 1,130 (188) Representative Costs 48,244 47,997 Representative Uniforms & Equipment 7,161 4,501 Prizegivings & Trophies 2,670 10,103		\$ 365,657	\$ 306,373
Umpires Expenses/Development 2,101 2,341 Coaches Expenses/Development 1,130 (188) Representative Costs 48,244 47,997 Representative Uniforms & Equipment 7,161 4,501 Prizegivings & Trophies 2,670 10,103			
Coaches Expenses/Development 1,130 (188) Representative Costs 48,244 47,997 Representative Uniforms & Equipment 7,161 4,501 Prizegivings & Trophies 2,670 10,103	•		_
Representative Costs 48,244 47,997 Representative Uniforms & Equipment 7,161 4,501 Prizegivings & Trophies 2,670 10,103			2,341
Representative Uniforms & Equipment 7,161 4,501 Prizegivings & Trophies 2,670 10,103	·		
Prizegivings & Trophies 2,870 10,103	•		_
\$ 70,098 \$ 80,417	Prizegivings & Trophies	2,670	10,103
		\$ 70,096	\$ 80,417

FACILITIES			
Rent, Grounds & Courts	18,662		21,174
Rates	364		402
Security	7,726		5,984
Power & Light	10,303		11,187
Cleaning contract & consumables	7,763		5,078
Insurance	6,767		6,009
Maintenance-Grounds	2,041		902
Maintenance-Buildings	7,049		1,356
Maintenance-Lights	1,978		4,954
Maintenance-Furniture & Fittings	2,960		6,894
Loss on Disposal	18,021		-
Depreciation	20,499		23,901
	\$ 104,133	\$	87,841
TOTAL EXPENDITURE	\$ 539,887	5	474,631
(DEFICIT)/SURPLUS	\$ (60,717)	\$	6,010

STATEMENT OF CHANGES IN EQUITY				
		2018		2017
		\$		\$
Members Funds at Start of Year		695,494		689,809
Plus (Deficit)/Surplus for year		(60,717)		6,010
Less Transfer to Reserve		(2,934)		(325)
Lood Hallold to Nood Vo	\$		\$	
	_	001,010	_	000,101
TRUST WAIKATO HAMILTON CITY NETBALL CENTRE II	NC			
BALANCE SHEET				
AS AT 30 SEPTEMBER 2018				
		2018		2017
		\$		\$
MEMBERS FUNDS				
Retained Income		631,843		695,494
Contingency Reserve		157,344		154,410
	\$	789,187	\$	849,904
These funds are represented by				
CURRENT ASSETS				
Westpac Trust		26,398		18,159
Debtors		8,899		6,713
Interest Accrued		2,891		
Interest Accided	\$	38,188	\$	2,219 27,091
	Φ	30,100	Ψ	21,001
INVESTMENTS				
Westpac Trust Term Deposits	•	447 470	•	E44 2EE
westpac trust reim Deposits	Ф	447,170	Ф	511,255
FIXED ASSETS				
As per Schedule	œ	327,459	œ	324 070
As per Scriedule	Ф	321,439	Ф	324,919
TOTAL ASSETS	\$	812,817	\$	863,325
LESS				
CURRENT LIABILITIES				
Sundry Creditors		19,884		15,931
Income in Advance		4,341		-
GST Due		(595)		(2,510)
	\$	23,630	\$	13,421
TERM LIABILITIES				
	\$	_	\$	_
	_			
TOTAL LIABILITIES	S.	23,630	\$	13,421
	Ψ	20,000	Ψ	10,121
NET ASSETS	\$	789,187	\$	849,904
	_	,	_	,

HAMILTON CITY NETBALL CENTRE SCHEDULE OF FIXED ASSETS & DEPRECIATION FOR THE YEAR ENDED 30 SEPTEMBER 2018

	Cost Price	Book Value 01-Oct-17	Additions	Disposals	Loss on Disposal	DEPN RATE	DEPN METHOD	DEPN Amount	Accumulated B Depn 3	Book Value 30-Sep-18
Pavillion Minogue Park Court Extension	388,475 16,353	•				2%	8 8	7,770	213,456	175,019 189
Floodlights		71,093	43,519		9437	%5	2	4,533	82,630	100,642
Signage						10%	2	8999	4,045	5,114
Sound Equipment			•	•	<u>1,3</u>	40%	2	3,134	20,794	28,209
Furniture & Fittings				3374	6274	20%	2	978	46,372	3,913
Computers			885	•	69 6	20%	2	2,414	14,802	10,153
Security Systems			•	•	•	20%	M	920	10,236	3,679
Fridges & Freezers			1	•	•	70%	2	135	1,497	72

409,997

20,500

\$ 3,374 \$ 18,021

\$746,562 \$328,615 \$ 44,374



Office Holders and Staff

Patroness Monica Leggat MNZM *

President Val Temm

Board David Bluett (Chairperson) Gaylene Eyres

Kathleen Farrell Roseanne Murray
Val Temm Ruth Robinson

AuditorDouglas M TaylorSolicitorJohn WiltshireAppointed (Finance)Janette Lye

Staff Clare Frankhouser, Centre Manager

Tiffany Ulatowski, Events Co-ordinator Jamie Ogilvy, Development Co-ordinator Alva Tohovaka-Staples, Administrator

Life Members and Service Award Holders

Life Members

1985	Ona Coatsworth *	
1979	Anne Taylor OBE	
1993	Monica Leggat MNZM	Jill Shanley
2005	Kathleen Farrell	

Service Award Holders

1976	Dulcie Cowley	Betty Raureti	Anne Taylor OBE	
1977	Larraine Meek	Dawn Porima	Jill Shanley	
1978	Monica Leggat MNZM			
1984	Kathleen Farrell	Lyn Parker MBE	Margaret Taylor	
1986	Pat Mathews	Lyn Sheppard		
1993	Margaret Forsyth	Sue Hansen	Keren Priscott	Lesley Satherley
	Jan Teesdale	Helen Te Kiri	Jill Sherburn	Val Ruske
1998	Mrs F Henderson *	Margaret Nicholson *	Judith Taane	Tricia Watt
2000	Glennys Brown	Lesley Edwards	Shirley Jenkins	Margaret Kelly
	Colleen Law	Margaret Waugh		
2001	Sheryl Barnfield	Don Hunapo	Jean Tarrant	Val Temm
	Margaret Webby			
2002	Sandra Herlihy			
2009	Edna Brown	Maria Cunningham	Jenny Gerrand	Renee Boyd
	Natalie Kelly	Gaenor Smith	Janette Lye	Jody Rose
2013	Tere Muriwai	Belinda Clarke	Brenda Harvey	Robyn Payne
	Louise Bridgman			
2015	Megan Carpenter	Noel Pennell		
2017	Lillian Martin	Dianne Overwater	Ann Scott	Corrina Walters

^{*} denotes deceased



Sponsors and Funders

The Hamilton City Netball Centre would like to acknowledge and thank our Sponsors and Funders































